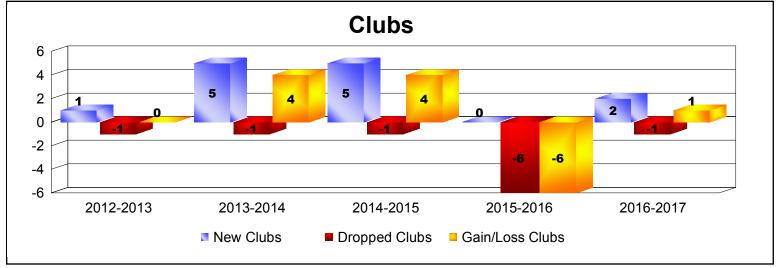
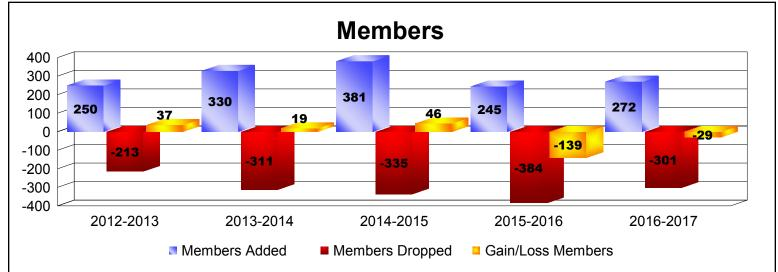
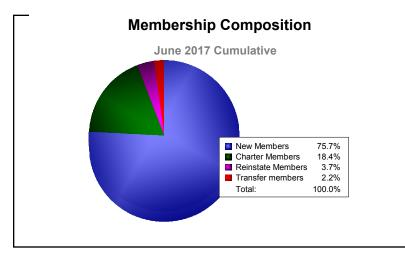
District 2 X3

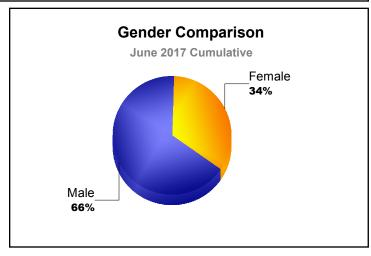
As of June 2017 Cumulative

Year	New Clubs	Dropped Clubs	Gain/ Loss Clubs	New Members	Charter Members	Reinstate Members	Transfer Members	Total Member Added	Total Members Dropped	Gain/ Loss Members
2012-2013	1	-1	0	204	27	5	14	250	-213	37
2013-2014	5	-1	4	164	157	6	3	330	-311	19
2014-2015	5	-1	4	229	126	12	14	381	-335	46
2015-2016	0	-6	-6	223	9	6	7	245	-384	-139
2016-2017	2	-1	1	206	50	10	6	272	-301	-29
Average	3	-2	1	205	74	8	9	296	-309	-13









MBR0065 Page 1 of 1 7/21/2017 12:48:03PM